


BEE-BOT



Pirate Pete has gone walk-about on the island. He is lost. Find Pete and you find the Treasure Map.

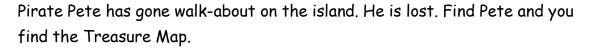
1a: Start your Bee-Bot at the Pirate Ship. Go to Grassy Headland --> Water Falls (pause) --> Sandy Beach.

1b: Start your Bee-Bot at the Pirate Ship. Go to Shark Bay --> Midden Place (pause) --> Sandy Beach (pause) --> Pirate Ship.



BEE-BOT

TREASURE ISLAND 202



2a: Start your Bee-Bot at Flat Harbour. Go to The Falls Lookout --> Water Falls (pause) --> Sandy Beach.

2b: Start your Bee-Bot at Flat Harbour. Go to Compass Plains --> Volcano (pause) --> Croc Swamp (pause) --> Crystal Cave.






BEE-BOT



Pirate Pete has gone walk-about on the island. He is lost. Find Pete and you find the Treasure Map.

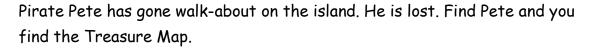
3a: Start your Bee-Bot at Sandy Beach. Go to Midden Place --> Two Towers (pause) --> Grassy Headland.

3b: Start your Bee-Bot at Sandy Beach. Go to Midden Place --> Shark Bay (pause) --> Flat Harbour (pause) --> Compass Plains.



BEE-BOT

TREASURE ISLAND 204




4a: Start your Bee-Bot at Two Towers. Go to Cliff --> Volcano (pause) --> Croc Swamp.

4b: Start your Bee-Bot at Two Towers. Go to Cliff --> Compass Plains (pause) --> Stony Creek (pause) --> Wobbly Bridge.



© 2012 www.teachyourchildrenwell.com.au



BEE-BOT


TREASURE ISLAND 205



Pirate Pete has gone walk-about on the island. He is lost. Find Pete and you find the Treasure Map.

5a: Start your Bee-Bot at Croc Swamp. Go to Cliff --> Shark Bay (pause) --> Pirate Ship.

5b: Start your Bee-Bot at Croc Swamp. Go to Sandy Beach --> Cliff (pause) --> Crystal Cave (pause) --> Water Falls.



BEE-BOT



TREASURE ISLAND 206

Pirate Pete has gone walk-about on the island. He is lost. Find Pete and you find the Treasure Map.